

EASTER COLORING PAGE

Create a pastel color palette and use it to color the pictures






EASTER COLORING PAGE




EASTER COLORING PAGE



EASTER COLORING PAGE

Create your own color palette and use it to color the pictures



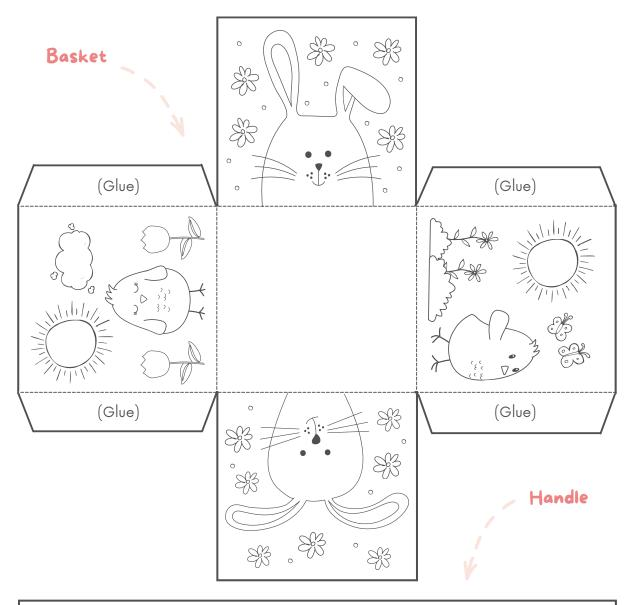


11amo Dato.	Name:	Date:
-------------	-------	-------


Make an Easter Basket!

- 1. Print this page on cardstock and color the drawings.
- 2. Cut the basket by following the solid lines.
- 3. Then, fold following the dotted lines.
- 4. Glue the sides of the basket together.
- 5. Then, staple the handle to the basket. (Be careful!)
- 6. Fill your basket with Easter goodies!









EASTER

Name:

Date:

WORD SEARCH

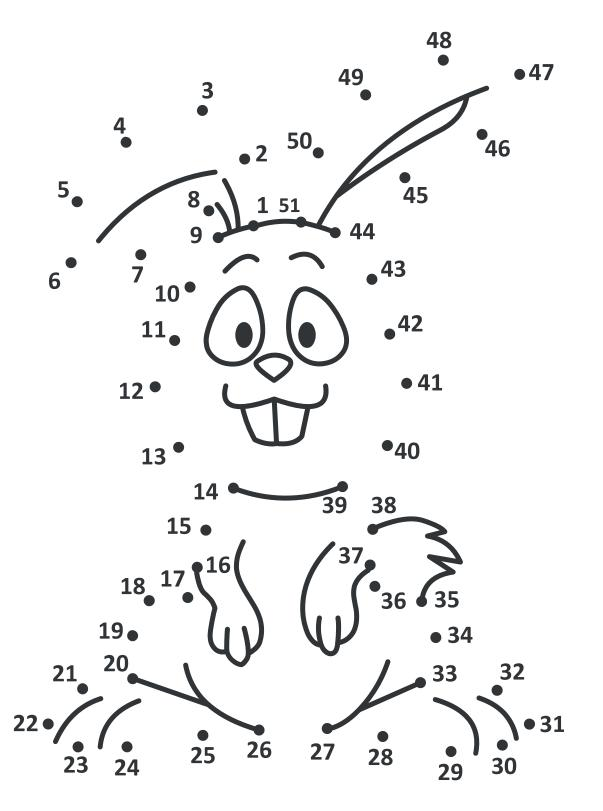
CAN YOU FIND THE WORDS HIDDEN IN THE WORD SEARCH PUZZLE?

S	В	U	Ν	Ν	Υ	R	С	С	Н	Ε	С
С	Ε	Ε	Ε	Α	S	Ε	Α	S	Т	Ε	R
S	Н	Н	С	Н	R	Α	R	R	С	R	G
S	Р	Ο	С	0	U	0	R	R	L	Н	R
U	Т	Р	С	F	I	N	0	0	Ε	0	Α
Ν	Н	S	Н	0	I	S	Т	Т	R	L	Ν
D	Ε	Ε	I	Ε	L	V	0	Р	S	I	L
D A	E R	E N		E V			О Х		S T	I D	L M
			С		N	Α		N	Т	D	
Α	R	N	С	V	N K	A E	X	N C	T H	D	M
A Y	R V P	N B	C K E	V S B	N K	A E S	X T	N C E	Т Н Т	D A	M A

KABBII	BUNNY	НОР	CHOCOLATE
СНІСК	BASKET	HUNT	HOLIDAY
SUNDAY	EASTER	EGGS	CARROT


EASTER DOT-TO-DOT

Name: Date:

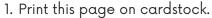


HOW TO CATCH THE EASTER BUNNY...

Directions: Using the sequence words below, write a story describing how you would catch the Easter Bunny.



tirst,	 	 	
Next,			
Then,			
Last,			



- Print this page on cardstock.
 Decorate the bunny ears with crayons or markers.
- 3. Cut out the ears and the bands.
- 4. Tape the bands together to make one long band. Then, connect both ends with tape to go around the top of your head. (Adjust and make more bands if needed.)
- 5. Tape the ears behind the part of the band that goes on your forehead.
- 6. Put on you bunny ears and hop around like a bunny!

